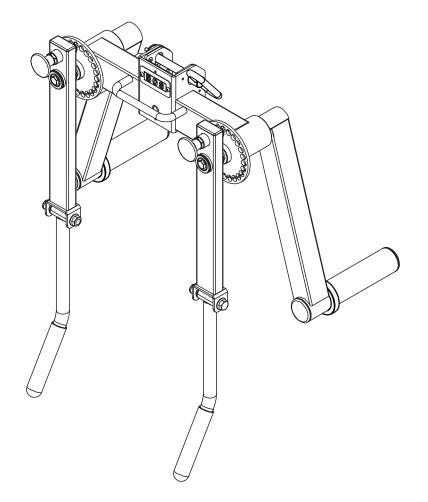


SHOULDER BOULDER/ CHEST FLY ATTACHMENT SKU: SHBLD-RA-HDR PO:



ASSEMBLY INSTRUCTIONS

G O D BELLSOFSTEEL

BUILDING STRENGTH, ONE BOLT ATATIME.

Welcome to Bells of Steel, you've made an excellent choice.

First off I want to say thank you for supporting my small business.

I've put significant thought into designing this product to enhance your lifting experience and help you reach your full potential. I hope you love it! I've done my best to keep the setup of your new gear simple. If you find yourself needing a bit more assistance than the included instructions, check our youtube page for assembly videos or feel free to email us for troubleshooting guidance.

Kaevon Khoozani





Let us know how we've done

Love it? Leave a review! Hate it? We still read it. Help us get better by reviewing our products.



Customer Notice

If you are missing any parts, or otherwise have any warranty issues/shipping damages, please file a warranty claim on our website.

Before discarding the box, please take clear photos of the box and shipping labels, as these may be required if parts are missing or the item is damaged.

BEFORE WE BEGIN, LET'S STAY SAFE.

A GUIDE TO SAFETY

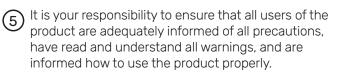
We know you are excited to use your new Bells of Steel gear, but please read through this Guide to Safety to ensure you do not hurt yourself or others while exercising. It is your responsibility to ensure that all users of the equipment are informed of all warnings and instructions in this manual. TO REDUCE THE RISK OF SERIOUS INJURY, READ THE FOLLOWING IMPORTANT PRECAUTIONS BEFORE USING YOUR BELLS OF STEEL PRODUCT.

Before starting any exercise program consult (1)your physician. Be aware of your body's signals. Incorrect or excessive exercise can be damaging to your health. STOP EXERCISING IF YOU EXPERIENCE ANY OF THE FOLLOWING SYMPTOMS: PAIN, TIGHTNESS IN YOUR CHEST, IRREGULAR HEARTBEAT, SHORTNESS OF BREATH, LIGHTHEADEDNESS, DIZZINESS, OR FEELINGS OF NAUSEA. IF YOU EXPERIENCE ANY OF THESE SYMPTOMS, STOP EXERCISING IMMEDIATELY AND CONSULT YOUR PHYSICIAN BEFORE CONTINUING WITH YOUR EXERCISE PROGRAM.

It is your responsibility to ensure there is enough (2) space around the product for the intended exercise. Use the product on a flat surface and ensure at least 2 feet (60 cm) of free space around it.

Children and pets must not be let on or near the (3)product. Moving parts and heavy features of the product can be dangerous and cause serious injury.

Read all instructions in this manual before 4 using the product and use the product only as described in this manual.



	_	
1		`
(6	
`	\sim	,

Keep hands and feet from moving parts. Do not lean or rest on the product.

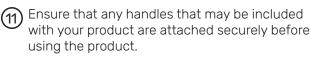
Wear athletic shoes for foot protection while exercising. 7

8 Your product is intended for use in cool, dry conditions. You should avoid storage in extreme cold, hot, or damp areas.



(9) This product is designed for indoor use only.



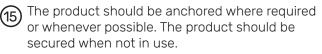


- (12) Ensure that any nuts and bolts that may be included with your product are securely tightened before use. Regularly re-tighten nuts and bolts.
- (13) Ensure any cables that may be included with your

product always remain attached to their proper pulleys. If a cable bind occurs during exercise, stop immediately and inspect the part to ensure any interference is fixed.



Do not overexert yourself during any exercise program. Operate the product as intended.





The product is very heavy. Improper use or assembly can lead to serious injury or death.



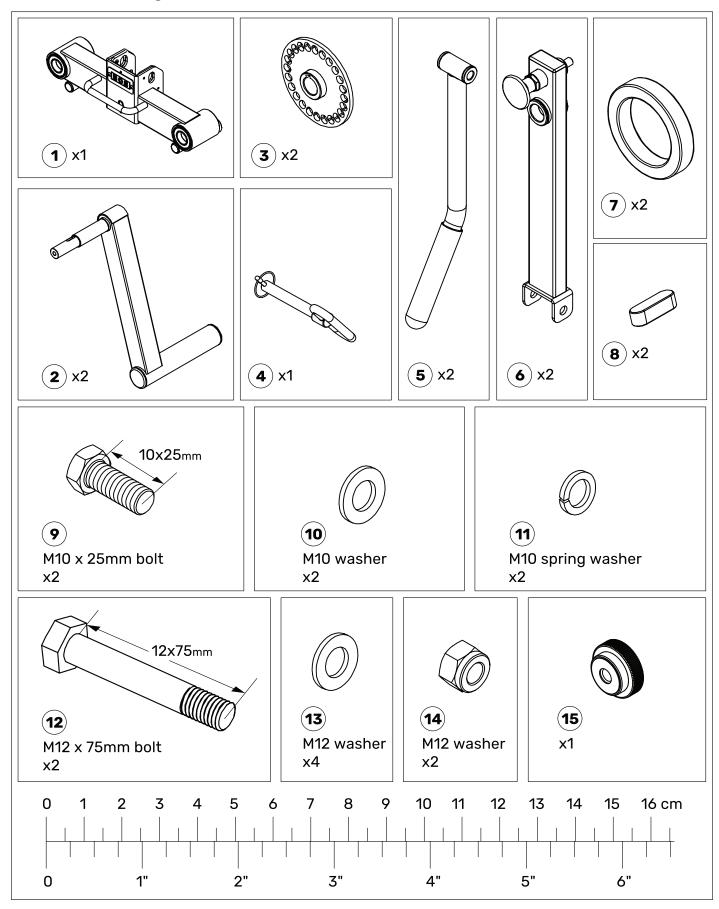
(17) SAVE AND REVIEW THESE INSTRUCTIONS.



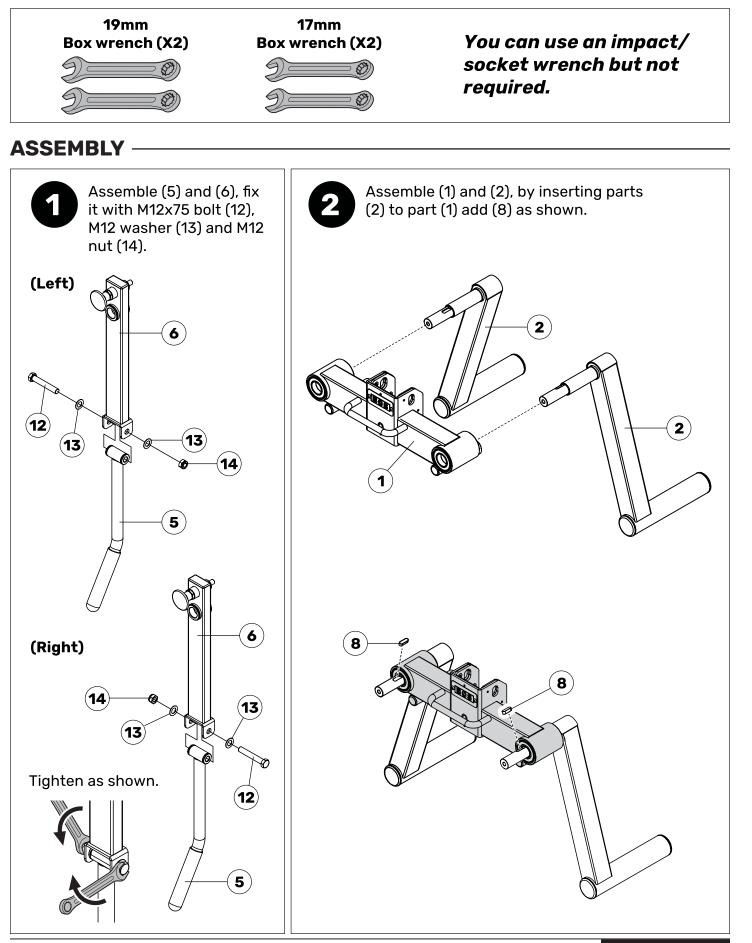
PARTS LIST -

•

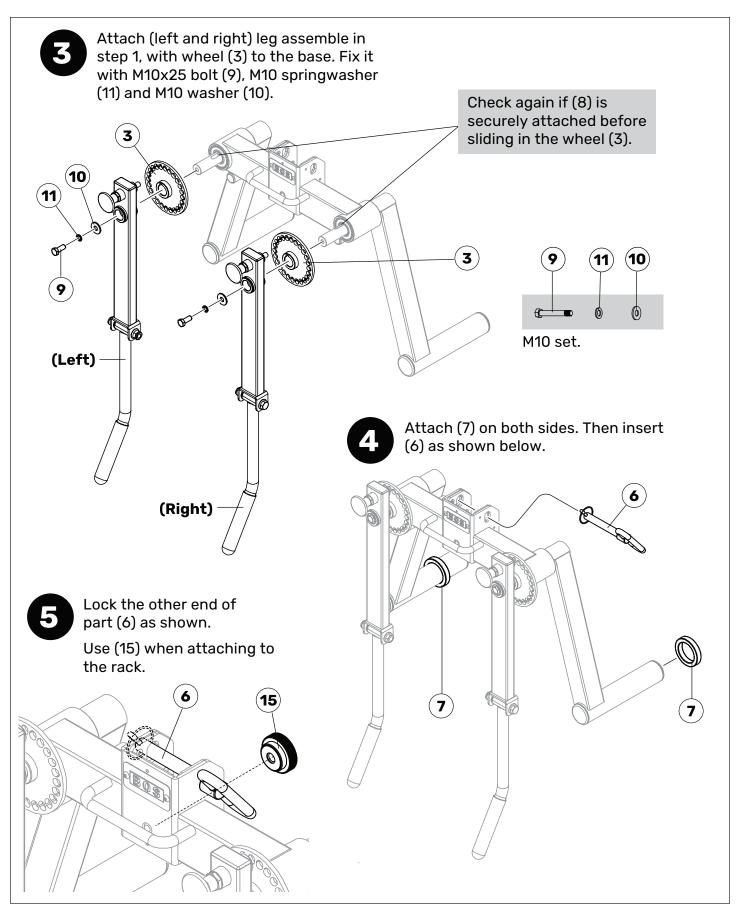
Hardware Package



TOOLS REQUIRED -



TOOLS REQUIRED -



YOU'RE FINISHED!

WANT TO LEARN MORE ABOUT THE SHOULDER BOULDER/ CHEST FLY ATTACHMENT? CHECK OUT THE OVERVIEW VIDEO:



VISIT OUR SHOWROOMS



Calgary - HQ



Toronto - Showroom



Indianapolis - Showroom

Corporate Headquarters 7880 66 St SE, Calgary, AB, Canada U.S.A. Headquarters 5925 W 71st St, Indianapolis, IN, U.S.A. Toronto Store 39 Haist Ave # 2, Woodbridge, ON, Canada

support@bellsofsteel.com | 1-888-718-7997